ARTISAN / NICHOLAS & ALEXANDER SERIES



CHOOSE YOUR SERIES -70 NICHOLAS OR -71 ALEXANDER



70-SERIES: Nicholas Arm to the Front



71-SERIES: Alexander T-Cushion





All styles are available in your choice of Fabric or Leather. If you choose Leather, use the L prefix in front of your style number. Otherwise, leave blank.

All reclining seats feature our new Comfort Reach Mechanisms. MySeat 🛜 Bluetooth control option is available on all power reclining seats with this series. MySeat is a seat specific option and must be noted on the order.

Standard Throw Pillow size is #21WR. Styles standard with Throw Pillows are sketched accordingly below.

X = option not available.



Standard Dimensions:

Height: 41 in. Overall Depth: 37 in. Seat Depth: 20 in. Total Layout: 71 in.

Approx. Seat Height: 20 in. Semi-Attached Back Loose Seat



CHOOSE YOUR FRAME STYLE



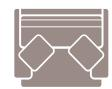
Wall Hugger Power Recliner **W39**



Glider Power Recliner W39



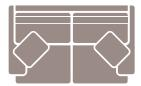
Swivel Glider Power Recliner **W39**



Snuggler Power Recliner **W47**



Dual Reclining Power Loveseat W64



Dual Gliding Reclining Power Loveseat W63



Dual Reclining Power Sofa W89



Center Console

Power Sofa



_ _ _ _ **1 1** - **P** _ _

Left Arm **Power Recliner** W31

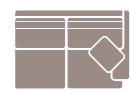


_ _ _ _ 1 2 - P _ _

Right Arm Power Recliner W31



Left Arm Reclining Power Loveseat W57



Right Arm Reclining **Power Loveseat**



 \square - $\boxed{1}$ $\boxed{3}$ - \boxed{X} \boxed{X}

Armless Chair STATIONARY **W25**



Armless Snuggler Chair STATIONARY W30



Armless Power Recliner **W24**



Armless Snuggler Power Recliner W30



Left Arm Chaise

STATIONARY W30 D62 Seat D45



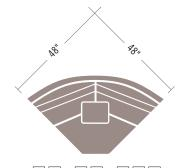
Right Arm Chaise

STATIONARY W30 D62 Seat D45

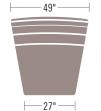


Square Corner

STATIONARY **W39**



Wedge STATIONARY W69



Conversation Wedge STATIONARY

W49/27



Home Theater Left Arm Power Recliner W31



Home Theater Right Arm Power Recliner



Home Theater Armless

Power Recliner W25



70098P Home Theater Power **Connecting Console** W15 D36 H26



70099P Home Theater Power Connecting Wedge W15/22 D36 H26

ARTISAN / NICHOLAS & ALEXANDER SERIES



CHOOSE YOUR COMFORT REACH MECHANISM TYPE

P = Power

X = Option Not Available



CHOOSE YOUR ARM (Shown on Alexander frames)



R = Rolled (Standard with #2N Nails)



S = Sock



T = Track



CHOOSE YOUR BACK



B = Boxed



K = Knife



L7171PSK Alexander Glider Recliner



Arm H25 Seat H20 D20 Semi-Attached Back Nail Trim: #2N Standard on Roll Arm Only (Front Panel Only)

Wall Clearance: 12" Standard Release: Inside Handle



OPTIONS SHOWN: Mechanism: P - Power Arm: S – Sock Back: K - Knife Edge Back



7170PRK Alexander **Dual Gliding Reclining Loveseat**

H41 W63 D37

Arm H25 Seat H20 D20 Semi-Attached Back Nail Trim: #2N Standard on Roll Arm Only (Front Panel Only) Standard Throw Pillows: (2) #21 WR

(Fabric Only)

Wall Clearance: 12"

Standard Release: Inside Handle

OPTIONS SHOWN: Mechanism: P - Power Arm: R - Rolled Back: K - Knife Edge Back



L7030PTB Nicholas Dual Reclining Sofa



Arm H25 Seat H20 D20 Semi-Attached Back

Nail Trim: #2N Standard on Roll Arm Only (Front Panel Only)

H41 W89 D37

Standard Throw Pillows: (2) #21 WR

(Fabric Only)

Wall Clearance: 4"

Standard Release: Inside Handle

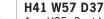
OPTIONS SHOWN: Mechanism: P - Power Arm: T – Track

Back: B - Box Back





7121PSB Alexander Power Left Arm Facing Loveseat



Arm H25 Seat H20 D20



H41 W69 D37 Seat H20 D20



7116PXB Alexander Powered **Armless Recliner**

H41 W24 D37

Seat H20 D20

7102XSB Alexander Right Arm **Facing Chaise**

H41 W24 D62

Arm H25 Seat H20 D45



Semi-Attached Back

Nail Trim: #2N Standard on Roll Arm Only (Front Panel Only)

Standard Throw Pillows: (2) #21 WR (Fabric Only)

Wall Clearance: 4"

OPTIONS SHOWN:

Mechanism: P - Power on 7121-PSB Alexander Power LAF Reclining Loveseat Mechanism: P - Power on 7116-PXB Alexander Power Armless Recliner

Mechanism: X - Option Not Available on 7102-XSB RAF Alexander Chaise

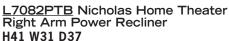
Arm: S – Sock

Back: B - Box Back











Arm H25 Seat H20 D20 Semi-Attached Back Standard Throw Pillows: (2) #21 WR (Fabric Only) Wall Clearance: 4" Standard Release: Inside Handle



OPTIONS SHOWN: Mechanism: P - Power Arm: T - Track Back: B - Box Back



Power Connecting Consoles feature Lighted Power-Control Cup Holders with USB Ports and Storage Compartment